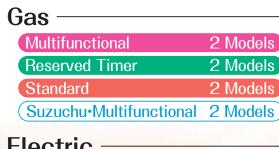


## Multi Deck Automatic Rice Cooker



Electric —

Multifunctional 2 Models



Simple cooking for everyone with one touch operation!

## Plump and delicious rice like "kamado-cooked rice"

\*Kamado is an old-style Japanese kitchen range.



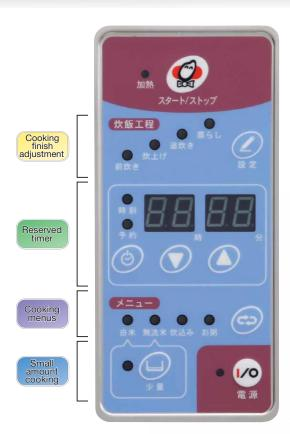
# Delicious rice can be cooked with one touch operation.



Plump and shiny, and once in the moth, well chewy and sticky... The finish of cooked rice can affect the popularity of restaurants. By Maruzen's multi deck automatic rice cookers, "Kamado-cooked" savor can be realized. Moreover, the operation is one-touch. Part-timers can easily cook tasty rice.



## Simple cooking for everyone with one touch operation! Plump and delicious rice like kamado-cooked rice"









Cooking Menu! The proportional control adjusts the heat perfectly for not only white rice, but also pre-washed rice, takikomi\* and porridge. (X Type) \*Rice seasoned and cooked with various ingredients

Pre-washed Rice is newly added to

The proportional control realizes fine adjustment of heat ideal to cook delicious rice. Also the temperature sensor controls the cooking processes precisely to cook pre-washed rice, takikomi and porridge perfectly. In addition to white rice, it can cook various menus such as red bean rice, rice cooked with assorted ingredients, and pilaf.

Cooking Fine adjustment of cooking processes will adjustment cook your rice at your preference.

Cooking can be adjusted at 4 processes (① Pre-cook, ② Main cook, ③ Re-cook, ④ Steam) to cook your rice ideally.

Reserved timer available (X Type, T Type)

Reserved timer enables to preset the time you desire to complete cooking. (note) Cooking in the early morning or at peak times is not trouble anymore.

amount

Small amount cooking (X Type)

Small amount cooking is available for cooking 1.5 to 3.0kg\* of white rice or pre-washed rice. (\*For Electric, 1.5 to 2.3 kg)

Manual Cooking

#### **Manual Cooking Function**

Manual cooking to set the heat and cooking time manually is also available.\* It is convenient when you want to cook in a specific cooking time or cook additionally after the completion of main cooking. (\*T Type and S Type can set only cooking time.)

Melody

Melody announces the completion of cooking.

A melody sounds when the cooking is completed. There are 10 patterns of melody to choose and can be set and changed for each deck.

#### diagnosis Function Reliable safety devices

Equipped with an overheat prevention device. Also, it automatically stops cooking/heating if the cooking time is abnormally long, and comes with self-diagnosis function that shows errors, such as malfunction of sensor.

Inner rails are removable and washable.



- Remaining time is shown when the steaming process begins.
- Hygienic stainless steel exterior.

(Note) When using Reserved timer...

\* Keep the room well ventilated while cooking with a presence of a person in charge. \* Rice may not be cooked well when soaked in water for a long time.



Products with this mark have passed the type inspection of the Japan Gas Appliances Inspection Association. (LP gas, 13A)



#### Gas Multi Deck Automatic Rice Cooker



(Multifunctional)

Not only white rice but also pre-washed rice, takikomi and porridge are cooked deliciously!





















#### MRC-X3D

List Price: ¥778,000 (tax-excluded)

Rice cooking capacity 7.5kg×3deck





MRC-X2D

List Price: **¥577,000** (tax-excluded)

Rice cooking capacity 7.5kg $\times 2$ deck

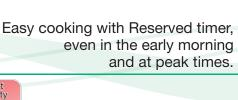




Manual Cooking

Melody

Selfdiagnosis Function Pilot Safety Device







Reserved timer

adjustment

#### MRC-T3D

List Price: ¥658,000 (tax-excluded)

Rice cooking capacity 7.5kg×3deck





#### JEEA

#### MRC-T2D

List Price: ¥501,000 (tax-excluded)

Rice cooking capacity 7.5kg $\times 2$ deck





White rice, basic of Japanese food, to be tasty and plump!







Melody Function Selfdiagnosis Function Pilot Safety Device



#### MRC-S3D

List Price: ¥628,000 (tax-excluded)

Rice cooking capacity
7.5kg×3deck



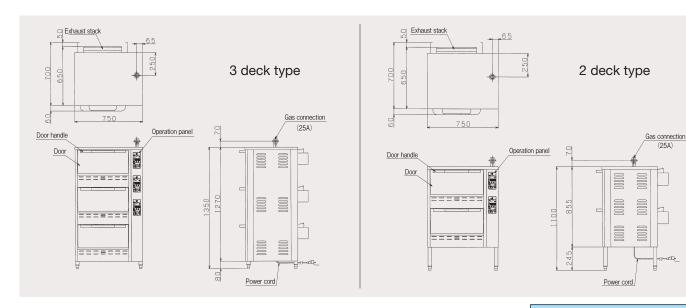


#### MRC-S2D

List Price: ¥455,000 (tax-excluded)

Rice cooking capacity
7.5kg×2deck





#### ■ Specifications table

Please adjust the amount of water when cooking takikomi and porridge.

Туре	Model	External dimension(mm)	Gas consumption		Gas	Power	Power	Power	Rice cooking capacity	Rice	Accessories	Weight
1,700	Model	Width x Depth x Height	Town gas	LP gas	connection	(50/60Hz)	consumption	cord	(1.5kg=1 sho)	cooker pot	riccessories	(Kg)
X Type	MRC-X3D	750×700×1350	27.9kW (24,000kcal/h)	27.9kW (2.00kg/h)		5A 1ø100V	60W	2 m with plug (ground adapter)	7.5kg (5 sho) x 3 deck	Cast - aluminum pot	3 rice cooker pots 3 lids	168
(Multifunctional)	MRC-X2D	750×700×1100	18.6kW (16,000kcal/h)	18.6kW (1.33kg/h)	1		43W		7.5kg (5 sho) x 2 deck		2 rice cooker pots 2 lids	117
/	MRC-T3D	750×700×1350	27.9kW (24,000kcal/h)	27.9kW (2.00kg/h)			45W		7.5kg (5 sho) x 3 deck		3 rice cooker pots 3 lids	167
(Reserved Timer)	MRC-T2D	750×700×1100	18.6kW (16,000kcal/h)	18.6kW (1.33kg/h)	25A		30W		7.5kg (5 sho) x 2 deck		2 rice cooker pots 2 lids	116
S Type (Standard)	MRC-S3D	750×700×1350	27.9kW (24,000kcal/h)	27.9kW (2.00kg/h)	1		45W		7.5kg (5 sho) x 3 deck		3 rice cooker pots 3 lids	167
	MRC-S2D	750×700×1100	18.6kW (16,000kcal/h)	18.6kW (1.33kg/h)			30W		7.5kg (5 sho) x 2 deck		2 rice cooker pots 2 lids	116



## 🗓 Suzuchu Multi Deck Automatic Rice Cooker

Melody

Function



Not only white rice but also pre-washed rice, takikomi and porridge are cooked deliciously!

diagnosis Function



0

100 mm

-

0

: 1000 1000

#### Suzuchu spec. to realize comfortable and safe cooking environment!

#### The airflow inside the machine keeps the surface temperature of the main body low.

Unique inside structure that provides a layer where the airflow goes through at the door and the sides of the machine enables air from outside to draw heat from rice cooking and to be emitted from exhaust stack. It suppresses increase of surface temperature of the machine. It enhances safety in case of contact as well as making kitchen environment comfortable.



#### 涼蘭。(Suzuchu)

#### "Suzuchu equipment"

is the certified gas appliances that are designed to resist heating up room temperature by exhausting intensively and insulating hot part to lower the radiant heat on the surface of equipment. Therefore, the temperature is kept low so you can touch and convert the work place much more comfortable and safer. ("Suzuchu" is a trademark and 「遠麗」」「濾」」 is the registered trademark of Osaka Gas.)

#### MRC-CX3D

List Price: **¥ 909,000** (tax-excluded)



Rice cooking capacity 7.5kg×3deck

#### MRC-CX2D

List Price: ¥683,000 (tax-excluded)



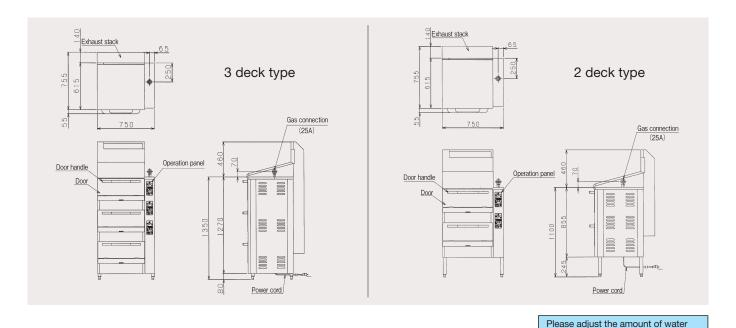




when cooking takikomi and porridge

MRC-CX3D

#### Rice cooking capacity 7.5kg×2deck



#### Specifications table

Specifications table										5		
Type		External dimension (mm)		mption	Gas	Power	Power	Power cord	Rice cooking capacity	Rice cooker	Accessories	Weight
Type	Model	Width x Depth x Height	Town gas	LP gas	connection	(50/60Hz)	consumption	Power cord	(1.5kg=1 sho)	pot	Accessories	(Kg)
X Type		750×755×1350	27.9kW (24,000kcal/h)	27.9kW (2.00kg/h)	25A	1ø100V	60W	2 m with plug (ground adapter)	7.5kg (5 sho) x 3 deck	Cast	3 rice cooker pots 3 lids	176
(Multifunctional)	MRC-CX2D	750×755×1100	18.6kW (16,000kcal/h)	18.6kW (1.33kg/h)		101000	43W	(ground adapter)	7.5kg (5 sho) x 2 deck	I DOL I	2 rice cooker pots 2 lids	122

### **Electric Multi Deck Automatic Rice Cooker**

#### Patent Pending



Not only white rice but also pre-washed rice, takikomi and porridge are cooked deliciously! Operation panel-

Manual Cooking

Melody Function

diagnosis Function

Cooks deliciously with the reflective plate! The removable reflective plate inside the machine efficiently delivers the heat from the heater to the pot, facilitates convection in the pot and cooks deliciously.

Removable and easy-to-clean drip receiver.



#### JEEA

#### MERC-X3

List Price:**¥1,440,000** (tax-excluded)

Rice cooking capacity 6.0kg×3deck



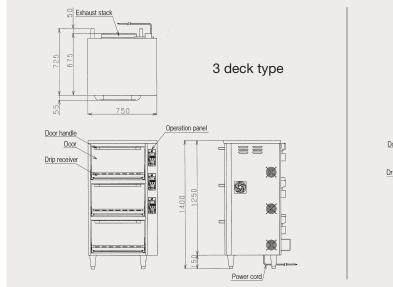
#### JEEA

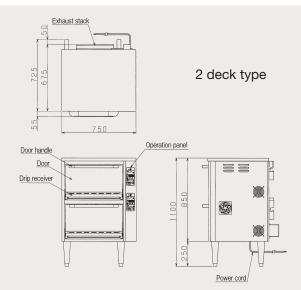
#### MERC-X2

List Price:¥1,000,000 (tax-excluded)

Rice cooking capacity 6.0kg×2deck







#### Specifications table

Please adjust the amount of water when cooking takikomi and porridge.

	Туре	Model	External dimension (mm) Width x Depth x Height	Power (50/60Hz)	Power consumption (kW)	Necessary hand switch capacity	Power cord	Rice cooking capacity (1.5kg=1 sho)	Rice cooker pot	Accessories	Weight (Kg)
			750×725×1400	3φ200V-	16.3	60A	2m 14mm²-4cores direct connecting	6.0kg (4 sho) x 3 deck	Aluminum	3 rice cooker pots 3 lids	216
(N	Multifunctional)	MERC-X2	750×725×1100		10.9	40A	2m 8mm²-4cores direct connecting	6.0kg (4 sho) x 2 deck		2 rice cooker pots 2 lids	148

#### Accessories and Options





■ Gas (Cooking capacity per pot)

	Gas Multi D	eck Automatic F	Rice Cooker	Suzuchu Multi Deck Automatic Rice Cooker					
	Multifunctional	Reserved Timer	Standard	Multifunctional					
	MRC-X□D	MRC-T□D	MRC-S□D	MRC-CX□D					
White Rice	1.5 ~ 7.5kg	3.75 ~ 7.5kg	3.75 ~ 7.5kg	1.5 ~ 7.5kg					
Pre-washed Rice	1.5 ~ 7.0kg	_	_	1.5 ∼ 7.0kg					
Takikomi	3.0 ∼ 6.0kg	3.75 ~ 6.0kg	3.75 ~ 6.0kg	3.0 ∼ 6.0kg					
Porridge*	0.75 ~ 3.0kg	_	_	0.75 ∼ 3.0kg					

\*1pot:Maximum cooking capacity is Rice 3kg + Water 15kg.

Electric (Cooking capacity per pot)

	0 1 /1 1
	Multifunctional
	MERC-X□
White Rice	1.5 ~ 6.0kg
Pre-washed Rice	1.5 ∼ 5.0kg
Takikomi	3.0 ∼ 5.0kg
Porridge*	0.75 ~ 2.0kg

%1pot:Maximum cooking capacity is Rice 2kg + Water 10kg.

Multi deck rice cooker complies with specifications described in "The Public Building Construction Standard Specifications (Machinery installation work)" supervised by Ministry of Land, Infrastructure and Transport's Secretariat Government Buildings Department.

#### Safety Precautions

- Please receive "instruction manual" when purchasing equipments, and read carefully the "instruction manual" before using it. Please do not use for a purpose not described in "instruction manual" and for prohibited matter. Further, please do not use for purpose other than the intended use. Otherwise misuse will cause accidents such as carbon monoxide poisoning, fire and burn and will be cause of breakdown.

  Please do not use gaseous species and a power source (phase, voltage, frequency) not displayed in the main body. Otherwise, it will cause accident and will be cause of breakdown.

  Please do not disassemble or modify the equipment by all means. Otherwise, it will cause the accident or breakdown.

#### Precaution for Installation

- Equipment installing/moving work and ancillary facility works for such as gas, electricity, steam and water should be in accordance with Fire Service Act, Fire prevention ordinance and "Standards and Practical Guidelines for installing gas equipment". And please thoroughly read the manual instruction or working instruction and ask your dealer that you prohased or a specialized facility management company to properly install your product onto a safety place.

   In a place where a thermal equipment and an exhaust duct with an exhaust hood en installed, please use non-combustible materials such as concrete, brick and mortal for finishing and grounding (inside part of finishing) of equipment body's surrounding area and the upper surrounding area (backward, lateral, upper, floor face and ceiling)

   Where the finishing and grounding of the equipment body's surrounding area and the upper surrounding area are made by other material than non-combustible material when installing a thermal equipment and the exhaust duct with an exhaust hood, please install the equipment with offset distance specified for each equipment. Otherwise, it will cause a fire.

  Please carefully read "instruction manual" and "working instruction" for non-combustible material and installation standards.

- Please carefully read "instruction manual" and "working instruction" for non-combustible material and installation standards.

  Be sure to install a heat-resistant/non-combustible exhaust duct with an exhaust hood upon the thermal equipment. As to equipments for generating oil smoke and steam, please install an exhaust duct with an exhaust hood which includes grease removing device. An exhaust fan of an exhaust duct should be operated while an air supply opening is absolutely necessary to be provided at an equipment-installed place.

  Please be sure so as not to extend an exhaust stack of the equipment using gas. Otherwise, it will lead to insufficient performance of equipment, accidents such as carbon monoxide poisoning, fire and burn, or breakdown.

  As to power source of equipment using electricity, please use a correctly-wired dedicated plug or a breaker separately. Be sure to install an earth for the prevention of electric shock (Third-class installation work)

  Please install not to be directly affected by the wind. Otherwise, it may cause insufficient

- Please install not to be directly affected by the wind. Otherwise, it may cause insufficient performance or an accident such as fire by the flow of wind from an air conditioner.
- The visual appearance and specification of products listed on this catalog may partly be altered due to quality improvement without notice.
- The price in this catalogue may not be the latest one.

#### CAUTION

- Please carry out adequate ventilation, i.e. by turning an exhaust fan when using the thermal
- Preses carry our adequate ventilation, i.e. by turning an exhaust rain when using the thermal equipment. It must be noted that insufficient ventilation will cause accident such as carbon monoxide poisoning due to incomplete combustion.

  Please do not leave the device when using because it is dangerous.

  Be sure to extinguish fire, close the gas main and turn off the power switch when you leave out from the equipment and do not use the equipment. Otherwise, it can cause a fire due to abnormal overheating.

  There is a possibility of causing fire if oil debris and dirt are accumulated too much at the equipment body's surrounding area, a gravy tray/waste oil receiver and a water tray. Please keep it clean.
- equipment body's surrounding area, a gravy tray/waste oil receiver and a water tray. Please keep it clean.

  Please do not touch any part other than an operation unit because the equipment body and the surrounding part become hot during in use and soon after that. And please keep away your hand and face from the exhaust port. Or you may get burned.

  Do not apply water to equipment body and do not wash the whole part with water. Otherwise, it will cause the malfunction of equipment.

  If an emergency happens such as an earthquake, fire and gas leakage, please stop the usage of equipment and turn off the gas main.

  Please do not put any combustibles or flammables such as a spray, gasoline, benzene, etc upon the equipment and the surrounding area. It may cause fire.

  Please sufficiently consult with a specialized physician when a medical electronic device user such as a pacemaker will use an electromagnetic equipment.

  Products listed herein are for commercial purpose. For domestic use, be sure to consult with a dealer that you purchased or a specialized facility management company and properly install the equipment in accordance with prescribed installation standards.

Costs for delivery, installation and withdrawal of old model are not included in this price.

#### General commercial kitchen Appliances & Equipment



#### http://www.maruzen-kitchen.co.jp/

#### Overseas Division

2-19-18 Negishi, Taito-ku, Tokyo, Japan Tel: 81-3-5603-5516 Fax: 81-3-5603-5517

Taiwan Maruzen Co., Ltd.
FL.12-3, No.202, Sec.2, Yen-ping North Rd., Taipei, Taiwan, R.O.C. Tel: 886-2-2550-1355 Fax: 886-2-2550-1399

#### Maruzen (Thailand) Co., Ltd.

Room 184/193 Floor29-C3 Forum Tower Rachadaphisek Rd. Huai Khwang, Huai Khwang, Bangkok 10310 Thailand TEL: 66-2-645-4242 FAX: 66-2-645-4241

#### ■contact

For professional use